










Overview of Rose Basics

- History of the Rose
- Where and When to Buy Roses
- Successfully Planting Roses
- Taking Care of Your Roses
- Enjoying Your Roses
- Questions??



Brief Rose History

- Species Roses
- China Roses
- France and Malmaison
- •1867
- •21st Century



The China Rose "Old Blush" 1751



Chateau de Malmaison 1798 -1814



Modern Roses 1867 – Hybrid Tea - "La France"



The 21st Century







HOW AND WHENTO BUYYOUR ROSES

Bare Root or Container

Own Root or Grafted

Budded - Grafted or Own Root

Photo Credit: Mark A. Miller




Hybrid Teas and Grandifloras





Floribundas










Large Flowered Climbers









Old Garden Roses - aka Antique Roses and Heirloom Roses





Where to Buy Your Roses



Planting Your Roses

Location – Location – Location!!!!

- Full Sun 6 to 8 hours of direct sun!
- Near perfect drainage!
- Very good air movement!
- Proper spacing!

A \$20 Rose in a 50¢ Hole!?!?

- Consider a soil test ph is very important 6.5 is optimum for roses
- Dig hole twice as wide and the same level as pot or to level of bud union.
- AMEND your soil:
- add quality compost
- add well rotted manure
- add leaf mold or peat moss
- Consider Raised Beds
- MULCH use 2 to 4 inches of hardwood mulch
- Some roses do well in pots hardy to zone 4 or 5





Nurturing your Roses

- Roses are very thirsty & hungry
- Cleanliness is essential
- Deadhead and prune regularly
- Observe your plants when you're in the garden
- Address pest and/or fungal issue when noted





- CHINESE PROVERB:
- "The best fertilizer is the footsteps of the gardener."

Essential Tools for Rose Care



Enjoy Roses

- Bring them inside
- Sepals must be down
- Cut ¼ inch above a 5 leaf set
- Recut another 1/4 inch under water
- Use a little bleach and lukewarm sugar water for the vase
- Change the water every other day or so
- Some roses will last a couple of days and some a couple of weeks













Rose Rosette Virus









